Corkscrew Farms Community Development District

Financial Statements (Unaudited)

Period Ending November 30, 2018



Meritus Districts

2005 Pan Am Circle ~ Suite 120 ~ Tampa, FL 33607-1775 Phone (813) 873-7300 ~ Fax (813) 873-7070

Balance Sheet
As of 11/30/2018
(In Whole Numbers)

| | General Fund | Debt Service Fund - Series 2016 | Capital Project Fund - Series 2016 | General Fixed Assets | General Long-Term Debt | Total |
|---|--------------|---------------------------------------|--|-------------------------|---------------------------|------------|
| Assets | | | | | | |
| CashOperating Account | 28,521 | 0 | 0 | 0 | 0 | 28,521 |
| Revenue - Series 2016 #3000 | 0 | 330,978 | 0 | 0 | 0 | 330,978 |
| Interest - Series 2016 #3001 | 0 | 0 | 0 | 0 | 0 | 0 |
| Sinking - Series 2016 #3002 | 0 | 0 | 0 | 0 | 0 | 0 |
| Reserve - Series 2016 #3004 | 0 | 838,850 | 0 | 0 | 0 | 838,850 |
| Prepayment - Series 2016 #3005 | 0 | 555,488 | 0 | 0 | 0 | 555,488 |
| Capital Int- Series 2016 #3007 | 0 | 0 | 0 | 0 | 0 | 0 |
| Const/Aquis - Series 2016 #3006 | 0 | 0 | 42 | 0 | 0 | 42 |
| Cost of Issuance - Series 2016 | 0 | 0 | 0 | 0 | 0 | 0 |
| Revenue - Series 2017 #2000 | 0 | 0 | 0 | 0 | 0 | 141,227 |
| Interest - Series 2017 #2001 | 0 | 0 | 0 | 0 | 0 | 0 |
| Reserve - Series 2017 #2003 | 0 | 0 | 0 | 0 | 0 | 1,356,127 |
| Prepayment - Series 2017 #2004 | 0 | 0 | 0 | 0 | 0 | 4,831 |
| Const/Aquis - Series 2017 #2005 | 0 | 0 | 0 | 0 | 0 | 5,962,999 |
| Capitalized Interest - Series 2017 #2006 | 0 | 0 | 0 | 0 | 0 | 1,408,999 |
| Costs of Issuance - Series 2017 #2007 | 0 | 0 | 0 | 0 | 0 | 0 |
| Due from Developer | 0 | 0 | 0 | 0 | 0 | 0 |
| Due From General Fund | 0 | 0 | 0 | 0 | 0 | 0 |
| Prepaid Items | 0 | 0 | 0 | 0 | 0 | 0 |
| Prepaid General Liability Insurance | 717 | 0 | 0 | 0 | 0 | 717 |
| Prepaid D & O Insurance | 0 | 0 | 0 | 0 | 0 | 0 |
| Prepaid Trustee Fees | 4,201 | 0 | 0 | 0 | 0 | 4,201 |
| Prepaid Property Insurance | 0 | 0 | 0 | 0 | 0 | 0 |
| Construction Work in Progress | 0 | 0 | 0 | 33,429,455 | 0 | 33,429,455 |
| Amount Available-Debt Service | 0 | 0 | 0 | 0 | 1,525,732 | 1,525,732 |
| Amount To Be Provided-Debt Service | 0 | 0 | 0 | 0 | 46,074,268 | 46,074,268 |
| Other | 0 | 0 | 0 | 0 | 0 | 0 |
| Total Assets | 33,438 | 1,725,316 | 42 | 33,429,455 | 47,600,000 | 91,662,433 |
| Liabilities | | | | | | |
| Accounts Payable | 14,183 | 0 | 0 | 0 | 0 | 14,183 |
| Accounts Payable-Other | 80,353 | 0 | 0 | 0 | 0 | 80,353 |
| Due To Debt Service Fund | 0 | 0 | 0 | 0 | 0 | 0 |
| Accrued Expenses Payable | 0 | 0 | 0 | 0 | 0 | 0 |
| Bonds Payable - Series 2016 | 0 | 0 | 0 | 0 | 19,600,000 | 19,600,000 |
| Bond Payable - Series 2017 | 0 | 0 | 0 | 0 | 28,000,000 | 28,000,000 |
| Total Liabilities | 94,536 | 0 | 0 | 0 | 47,600,000 | 47,694,536 |

Balance Sheet
As of 11/30/2018
(In Whole Numbers)

| | General Fund | Debt Service Fund - Series 2016 | Capital Project Fund - Series 2016 | General Fixed Assets | General Long-Term Debt | Total |
|------------------------------------|--------------|---------------------------------------|--|-------------------------|---------------------------|-------------|
| Fund Equity & Other Credits | | | | | | |
| Fund Balance-All Other Reserves | 0 | 2,144,064 | 42 | 0 | 0 | 13,677,072 |
| Fund Balance-Unreserved | (72,623) | 0 | 0 | 0 | 0 | (72,623) |
| Investment in General Fixed Assets | 0 | 0 | 0 | 33,429,455 | 0 | 33,429,455 |
| Other | 11,526 | (418,749) | 0 | 0 | 0 | (3,066,006) |
| Total Fund Equity & Other Credits | (61,098) | 1,725,316 | 42 | 33,429,455 | 0 | 43,967,897 |
| Total Liabilities & Fund Equity | 33,438 | 1,725,316 | 42 | 33,429,455 | 47,600,000 | 91,662,433 |

Statement of Revenues & Expenditures

001 - General Fund From 10/1/2018 Through 11/30/2018 (In Whole Numbers)

| | Total Budget - Original | Current Period Actual | Total Budget Variance - Original | Percent Total Budget Remaining - Original |
|---|----------------------------|--------------------------|-------------------------------------|---|
| Revenues | | | | |
| Special Assessments - Service Charges | | | | |
| Discounts & Collection Fees | (104,375) | 0 | 104,375 | (100)% |
| Operations & Maintenance-Tax Roll | 94,371 | 26,470 | (67,901) | (72)% |
| Operation & Maintenance-Off Roll | 103,215 | 0 | (103,215) | (100)% |
| Total Revenues | 93,210 | 26,470 | (66,740) | (72)% |
| Expenditures | | | | |
| Financial & Administrative | | | | |
| District Manager | 34,000 | 5,625 | 28,375 | 83 % |
| District Engineer | 10,000 | 1,650 | 8,350 | 84 % |
| Disclosure Report | 4,200 | 0 | 4,200 | 100 % |
| Trustee Fees | 8,800 | 840 | 7,960 | 90 % |
| Auditing Services | 5,500 | 0 | 5,500 | 100 % |
| Postage, Phone, Faxes, Copies | 150 | 21 | 129 | 86 % |
| Public Officials Insurance | 2,500 | 0 | 2,500 | 100 % |
| Legal Advertising | 0 | 1,475 | (1,475) | 0 % |
| Bank Fees | 300 | 0 | 300 | 100 % |
| Dues, Licenses, & Fees | 260 | 175 | 85 | 33 % |
| Web Administration | 0 | 1,450 | (1,450) | 0 % |
| Legal Counsel | | | | |
| District Counsel | 10,000 | 1,755 | 8,245 | 82 % |
| Other Physical Environment | | | | |
| Property & Casualty Insurance | 15,000 | 1,953 | 13,047 | 87 % |
| Reserves | | | | |
| Undesignated Reserves | 2,500 | 0 | 2,500 | 100 % |
| Total Expenditures | 93,210 | 14,944 | 78,266 | <u>84 %</u> |
| Excess of Revenues Over (Under) Expenditures | 0 | 11,526 | 11,526 | 0 % |
| Fund Balance, Beginning of Period | | | | |
| | 0 | (72,623) | (72,623) | 0 % |
| Fund Balance, End of Period | 0 | (61,098) | (61,098) | 0 % |

Page: 1

Statement of Revenues & Expenditures

200 - Debt Service Fund - Series 2016 From 10/1/2018 Through 11/30/2018 (In Whole Numbers)

| - | Total Budget - Original | Current Period Actual | Total Budget Variance - Original | Percent Total Budget Remaining - Original |
|---|----------------------------|--------------------------|-------------------------------------|---|
| Revenues | | | | |
| Special Assessments - Capital Improvements | | | | |
| Debt Service Assessments-Tax Roll | 1,117,025 | 313,977 | (803,048) | (72)% |
| Debt Service Prepayments | 0 | 552,795 | 552,795 | 0 % |
| Debt Service Assessments-Off Roll | 0 | 14,242 | 14,242 | 0 % |
| Debt Service Assessments-Developer | 0 | 538,614 | 538,614 | 0 % |
| Interest Earnings | | | | |
| Interest Earnings | 0 | 5,473 | 5,473 | 0 % |
| Total Revenues | 1,117,025 | 1,425,101 | 308,076 | 28 % |
| Expenditures | | | | |
| Debt Service Payments | | | | |
| Interest | 797,025 | 403,850 | 393,175 | 49 % |
| Principal | 320,000 | 1,440,000 | (1,120,000) | (350)% |
| Total Expenditures | 1,117,025 | 1,843,850 | (726,825) | (65)% |
| Excess of Revenues Over (Under) Expenditures | 0 | (418,749) | (418,749) | 0 % |
| Fund Balance, Beginning of Period | | | | |
| , 5 5 | 0 | 2,144,064 | 2,144,064 | 0 % |
| Fund Balance, End of Period | 0_ | 1,725,316 | 1,725,316 | 0 % |

Statement of Revenues & Expenditures

201 - Debt Service Fund - Series 2017 From 10/1/2018 Through 11/30/2018 (In Whole Numbers)

| - | Total Budget - Original | Current Period Actual | Total Budget Variance - Original | Percent Total Budget Remaining - Original |
|--|----------------------------|--------------------------|-------------------------------------|---|
| Revenues | | | | |
| Special Assessments - Capital Improvements | | | | |
| Debt Service Assessments-Tax Roll | 1,384,013 | 141,227 | (1,242,786) | (90)% |
| Interest Earnings | | | | |
| Interest Earnings | 0_ | 7,246 | 7,246 | 0 % |
| Total Revenues | 1,384,013 | 148,473_ | (1,235,540) | (89)% |
| Expenditures | | | | |
| Financial & Administrative | | | | |
| Trustee Fees | 0 | 5,000 | (5,000) | 0 % |
| Debt Service Payments | | | | |
| Interest | 1,384,012 | 692,006 | 692,006 | 51 % |
| Total Expenditures | 1,384,012 | 697,006 | 687,006 | 50 % |
| Excess of Revenues Over (Under) Expenditures | 1 | (548,533) | (548,534) | (54,853,418)% |
| Fund Balance, Beginning of Period | | | | |
| . aa za.as, zegiiiig or renou | 0 | 3,459,716 | 3,459,716 | 0 % |
| Fund Balance, End of Period | 1 | 2,911,183 | 2,911,182 | 291,118,220 % |

Statement of Revenues & Expenditures

300 - Capital Project Fund - Series 2016 From 10/1/2018 Through 11/30/2018 (In Whole Numbers)

| | Total Budget - Original | Current Period Actual | Total Budget Variance - Original | Percent Total Budget Remaining - Original |
|---|----------------------------|--------------------------|-------------------------------------|---|
| Revenues | | | | |
| Interest Earnings | | | | |
| Interest Earnings | 0 | 0 | 0 | 0 % |
| Total Revenues | 0 | 0 | 0 | 0 % |
| Excess of Revenues Over (Under) Expenditures | | 0 | 0 | 0 % |
| Fund Balance, Beginning of Period | | | | |
| , 3 3 | 0 | 42 | 42 | 0 % |
| Fund Balance, End of Period | 0 | 42 | 42 | 0 % |

Statement of Revenues & Expenditures

301 - Capital Project Fund - Series 2017 From 10/1/2018 Through 11/30/2018 (In Whole Numbers)

| | Total Budget - Original | Current Period Actual | Total Budget Variance - Original | Percent Total Budget Remaining - Original |
|---|----------------------------|--------------------------|-------------------------------------|---|
| Revenues | | | | |
| Interest Earnings | | | | |
| Interest Earnings | 0 | 16,570 | 16,570 | 0 % |
| Total Revenues | 0 | 16,570 | 16,570 | 0 % |
| Expenditures Other Physical Environment | | | | |
| Improvements Other Than Buildings | 0 | 2,126,820 | (2,126,820) | 0 % |
| Total Expenditures | 0 | 2,126,820 | (2,126,820) | 0 % |
| Excess of Revenues Over (Under) Expenditures | 0 | (2,110,250) | (2,110,250) | 0 % |
| Fund Balance, Beginning of Period | | | | |
| | 0 | 8,073,249 | 8,073,249 | 0 % |
| Fund Balance, End of Period | 0 | 5,962,999 | 5,962,999 | 0 % |

Summary

Cash Account: 10101 Cash--Operating Account

Reconciliation ID: 11/30/2018
Reconciliation Date: 11/30/2018

Status: Locked

| Bank Balance | 483,724.24 |
|----------------------------------|------------|
| Less Outstanding Checks/Vouchers | 455,203.68 |
| Plus Deposits in Transit | 0.00 |
| Plus or Minus Other Cash Items | 0.00 |
| Plus or Minus Suspense Items | 0.00 |
| Reconciled Bank Balance | 28,520.56 |
| Balance Per Books | 28,520.56 |
| Unreconciled Difference | 0.00 |

Click the Next Page toolbar button to view details.

Detail

Cash Account: 10101 Cash--Operating Account

Reconciliation ID: 11/30/2018 Reconciliation Date: 11/30/2018

Status: Locked

Outstanding Checks/Vouchers

| Document Number | Document Date | Document Description | Document Amount | Payee |
|----------------------|---------------|--------------------------------|-----------------|---------------------|
| 1092 | 11/15/2018 | Series 2016 FY19 Tax Dist ID 1 | 845.69 | Corkscrew Farms CDD |
| 1093 | 11/15/2018 | Series 2017 FY19 Tax Dist ID 1 | 380.39 | Corkscrew Farms CDD |
| 1098 | 11/29/2018 | Series 2016 FY19 Tax Dist ID 2 | 313,131.40 | Corkscrew Farms CDD |
| 1099 | 11/29/2018 | Series 2017 FY19 Tax Dist ID 2 | 140,846.20 | Corkscrew Farms CDD |
| Outstanding Checks/\ | ouchers/ | | 455,203.68 | |
| | | | | |

Date: 12/11/18 06:36:35 AM

Detail

Cash Account: 10101 Cash--Operating Account

Reconciliation ID: 11/30/2018 Reconciliation Date: 11/30/2018

Status: Locked

Cleared Checks/Vouchers

| Document Number | Document Date | Document Description | Document Amount | Payee |
|----------------------|---------------|--|-----------------|---|
| 1090 | 10/15/2018 | Series 2016 FY18 Tax Dist ID 15 Excess Fees | 169.45 | Corkscrew Farms CDD |
| 1087 | 10/25/2018 | System Generated Check/Voucher | 175.00 | Florida Dept of Economic Opportunity |
| 1091 | 10/30/2018 | Series 2016 FY18 Tax Dist ID Excess Fees | 147.18 | Corkscrew Farms CDD |
| 1094 | 11/26/2018 | System Generated Check/Voucher | 276.25 | Coleman, Yovanovich & Koester, P. |
| 1095 | 11/26/2018 | System Generated Check/Voucher | 5.78 | Meritus Districts |
| 1096 | 11/26/2018 | System Generated Check/Voucher | 1,475.20 | Egis Insurance Advisors, LLC |
| Cleared Checks/Vouch | ers | | 2,248.86 | |
| | | | | |

Date: 12/11/18 06:36:35 AM

Detail

Cash Account: 10101 Cash--Operating Account

Reconciliation ID: 11/30/2018 Reconciliation Date: 11/30/2018

Status: Locked

Cleared Deposits

| Deposit Number | Document Number | Document Date | Document Description | Document Amount |
|------------------|-----------------|---------------|-----------------------|-----------------|
| | CR068 | 11/15/2018 | FY 2019 Tax Dist ID 1 | 1,297.37 |
| | CR074 | 11/30/2018 | FY 2019 Tax Dist ID 2 | 480,375.86 |
| Cleared Deposits | | | | 481,673.23 |
| | | | | |

Date: 12/11/18 06:36:35 AM



(866) 764-0006 • www.FloridaCommunityBank.com 26381 S. Tamiami Trail, Suite 200, Bonita Springs, FL 34134 Return Service Requested

00005766-0013461-0001-0002-FIMC8006581201185060

CORKSCREW FARMS COMMUNITY DEVELOPMENT 2005 PAN AM CIR SUITE 120 TAMPA FL 33607-2380

Last statement: October 31, 2018 This statement: November 30, 2018 Total days in statement period: 30

Page: 1 of 3 XXXXXX9400 (6)

Direct inquiries to: Local Branch, 239 437-0025

Florida Community Bank, N.A. 7900 Summerlin Lakes Dr Fort Myers, FL 33907

Public Funds Checking

Account number Enclosures XXXXXX9400

Beginning balance Total additions \$4,299.87 481,673.23

Total subtractions Ending balance 2,248.86 \$483,724.24

CHECKS

| Number | Date | Amount |
|--------|-------|--------|
| 1087 | 11-01 | 175.00 |
| 1090 * | 11-14 | 169.45 |
| 1091 | 11-14 | 147.18 |
| 1094 * | 11-30 | 276.25 |

| Number | Date | Amount | |
|---------------|-------------|----------|--|
| 1095 | 11-29 | 5.78 | |
| 1096 | 11-30 | 1,475.20 | |
| * Skip in che | ck sequence | | |

CREDITS

| Date | Description | Additions |
|-------|----------------------------|------------|
| 11-15 | ' Preauthorized Credit | 1,297.37 |
| | LEE COUNTY Tax DB01 181115 | |
| | DBTAX | |
| 11-30 | ' Preauthorized Credit | 480,375.86 |
| | LEE COUNTY Tax DB02 181130 | |
| | DBTAX | |

DAILY BALANCES

| Date | Amount | Date | Amount | Date | Amount | | |
|-------|----------|-------|----------|-------|------------|--|--|
| 10-31 | 4,299.87 | 11-14 | 3,808.24 | 11-29 | 5,099.83 | | |
| 11-01 | 4,124,87 | 11-15 | 5,105,61 | 11-30 | 483,724,24 | | |










CORKSCREW FARMS COMMUNITY DEVELOI

Account: *****9400


Page: 2 of 3
























CORKSCREW FARMS COMMUNITY DEVELOI

Account: *****9400

Page: 3 of 3



